Timeshare with Aloha:

The Industry in Hawaii and Beyond

Jason Gamel

President & CEO, ARDA



The Timeshare Industry At a Glance		INDUSTRY SIZE
		U.S. Resorts 1,524
		Timeshare Units 200,530
		Two Bedroom or More Units 70%
DEVELOPER SALES & RENTAL		
Sales \$10.6B	Number of Timeshare Transactions 439,130	INDUSTRY OCCUPANCY
Rental Revenue \$3.0B	Nights Rented 12.6M	76.8% 63.0%
Total Industry Economic Output	\$35.7B	Average Average Timeshare Hotel Occupancy Hotel *STR Monthly Hotel Review: December 2023, Smith Travel Research.





Marriott's Bali Nusa Dua Terrace



Margaritaville Vacation Club Atlanta



Elara, a Hilton Club Las Vegas



Hilton Club The Quin New York

Today's Timeshare Owner

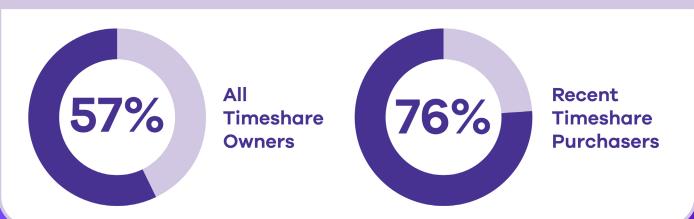


Owners took an average of

> **4.3** vacations in 2023

Average travel party size **3.7** people Over 90% of timeshare owners are happy with their timeshare experience

GEN-Z AND MILLENNIAL TIMESHARE OWNERS



AVERAGE AGES

Average age of today's timeshare owner

45

39

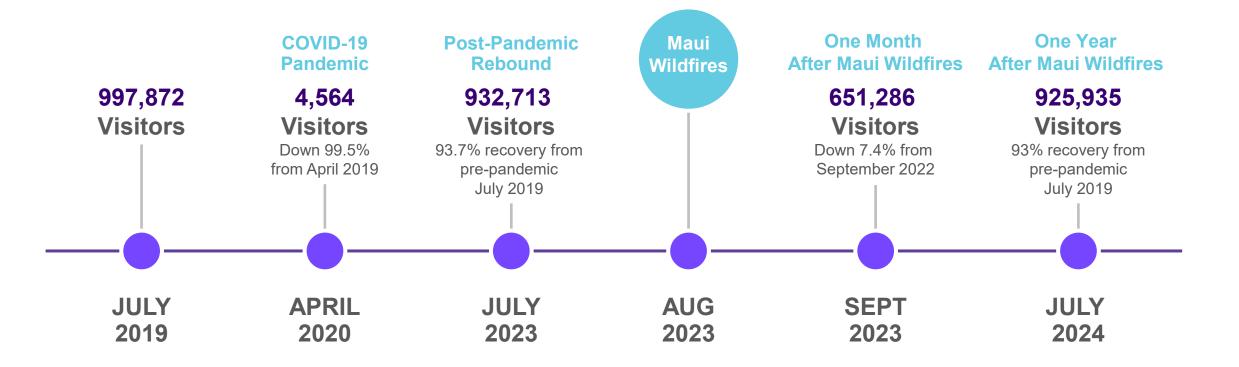
Average age of recent timeshare purchasers

Timeshare in Hawaii

The Westin Ka'anapali Ocean Resort Villas



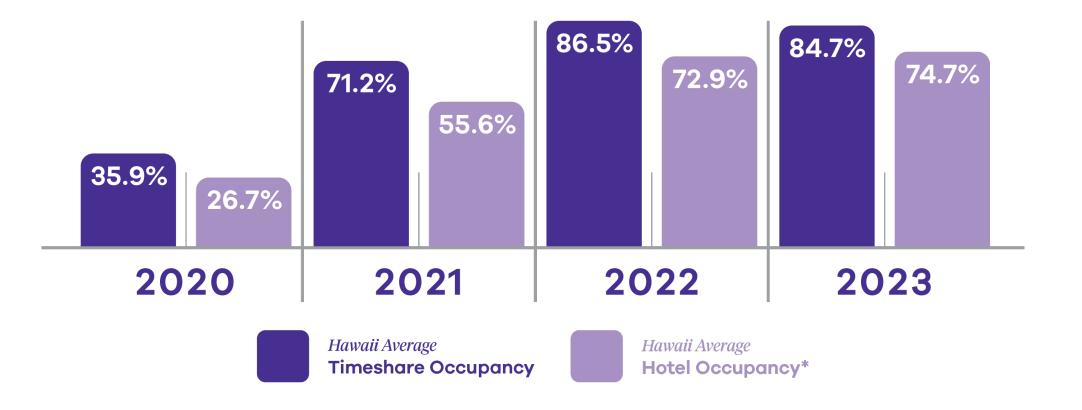
Recent Impacts on Hawaii Tourism



Data provided by Hawaii Tourism Authority



Timeshare Owners' Return to Hawaii





Hawaii Timeshare Industry At a Glance



What's Ahead?

Maui Bay Villas, a Hilton Grand Vacations Club



Development Continues in Hawaii

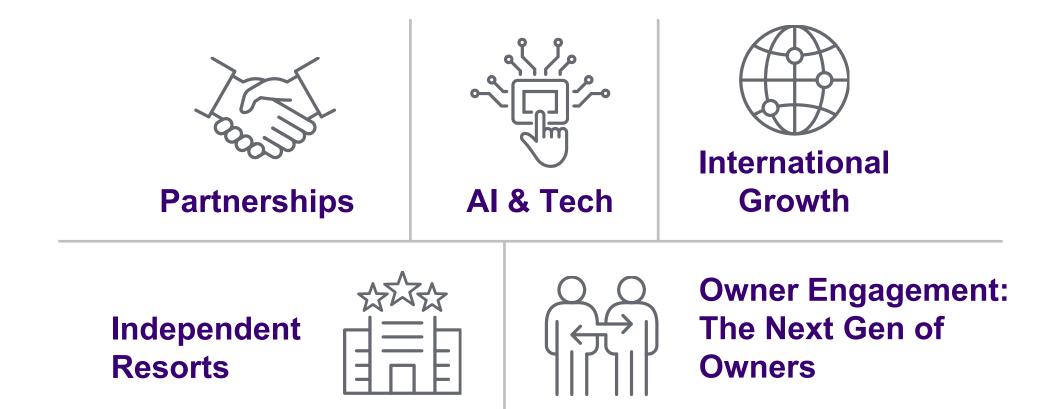


Marriott Vacation Club[®], Waikīkī



Maui-Bay-Villas,-a-Hilton-Grand-Vacations-Club

Key Trends Shaping the Industry






Download Our New Industry White Paper!

ARDA

Navigating the Future of Timeshare

Trends, Opportunities, and Insights for the Vacation Ownership Industry







Stay Connected with ARDA







@ARDAorg



Facebook.com/ ARDATimeshare



THANK YOU!

